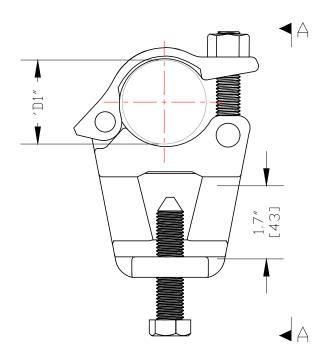
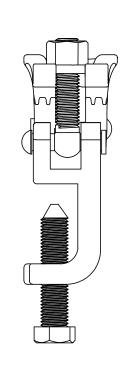


PRODUCT SPECIFICATIONS

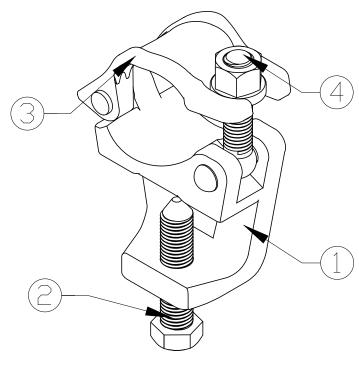
Beam Clamp



FRONT PROFILE:



SIDE PROFILE A-A:



BEAM CLAMP DIAGRAM

NOTES:

- 1. ABOVE DIAGRAM DEPICTS THE EXACT LAYOUT OF THE BEAM CLAMP
- 2. ALL ALTERNATIVE UNITS ARE MILLIMETRES
- 3. "D1" REPRESENTS DIAMETER OF THE TUBE TO BE USED WITH THE CLAMP

ITEM NO.	DIAMETER "D1"	WEIGHT	COMPONENTS	
06FB0000E	1.9" [48.3mm]	1.5kgs/3.3lbs	S.NO.	DESCRIPTION
			1	BEAM CLAMP
			2	BEAM BOLT
			3	TUBE CLAMP
			4	I-BOLT & NUT